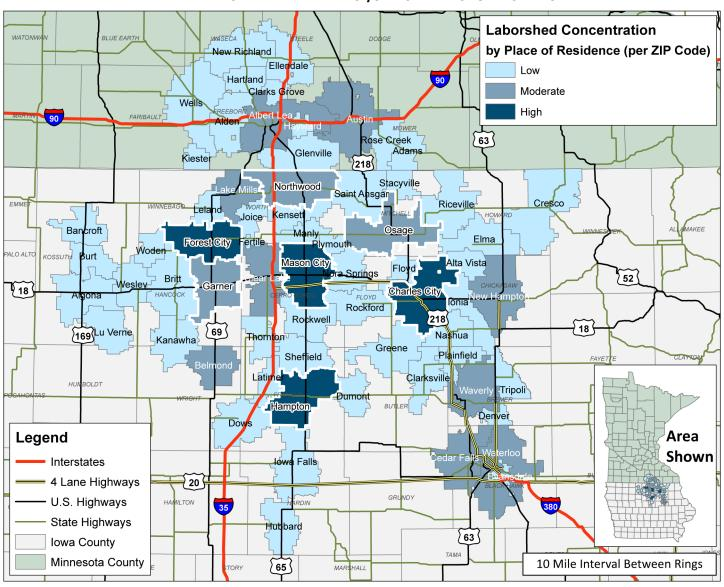
LABOR CHARACTERISTICS WAREHOUSE & DISTRIBUTION



NORTH CENTRAL IOWA ALLIANCE LABORSHED AREA

CONCENTRATION OF RESPONDENTS WITHIN THE LABORSHED AREA WITH TRANSFERABLE EXPERIENCE/SKILLS BY PLACE OF RESIDENCE



Workers who have transferable experience/skills in the industry are currently commuting an average of 11 miles one way for work. Those who are likely to change/accept employment are willing to commute an average of 24 miles one way for the right employment opportunity.

FOR MORE INFORMATION REGARDING THE NORTH CENTRAL IOWA ALLIANCE, IA LABORSHED, CONTACT:



North Central Iowa Marketing Alliance 9 North Federal Mason City, Iowa 50401 Phone: (641) 423-0315 | E-mail: wwb@wctatel.net www.northcentraliowa.net

LABOR CHARACTERISTICS

WAREHOUSE & DISTRIBUTION

ESTIMATED AVAILABLE LABOR PER OCCUPATIONAL CATEGORY:

- Business Operations Specialists, All Other 1,296
- General & Operations Managers 5,445
- Heavy & Tractor-Trailer Truck Drivers 11,669
- Industrial Engineers 258
- Industrial Truck & Tractor Operators 1,298
- Installation, Maintenance, & Repair Workers, All Other 6,741
- Laborers & Freight, Stock, & Material Movers, Hand 4,149
- Light Truck or Delivery Services Drivers 1,297
- Logisticians 519
- Material Moving Workers, All Other 261
- Packers & Packagers, Hand 1,037
- Production Workers, All Other 22,819
- Production, Planning, & Expediting Clerks 1,556
- Shipping, Receiving, & Traffic Clerks 1,036
- Stock Clerks & Order Fillers 1,557
- Supervisors of Helpers, Laborers, & Material Movers, Hand 260
- Supervisors of Production & Operating Workers 3,630
- Supervisors of Transportation & Material-Moving Machine & Vehicle Operators - 778
- Transportation, Storage, & Distribution Managers 2,073
- Weighers, Measurers, Checkers, & Samplers, Recordkeeping 259

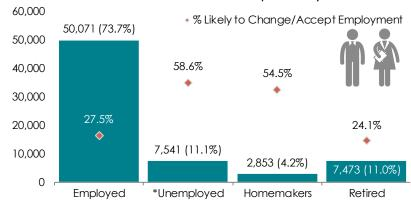
AN ESTIMATED TOTAL OF 67,938 PEOPLE IN THE LABORSHED AREA

UNDEREMPLOYMENT (ESTIMATED):

- Low hours 0.8%
- Low income 0.0%
- Mismatch of skills 3.8%
- Total 4.6%

(Individuals counted only once when estimating Total Underemployment.)

ESTIMATED TOTAL BY EMPLOYMENT STATUS (PERCENTAGE):



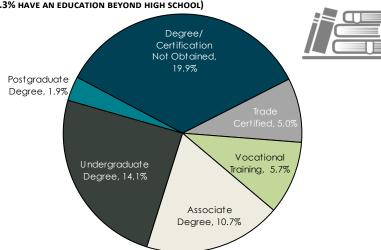
*Employment status is self-identified by the survey respondent. The unemployment percentage does not reflect the unemployment rate published by the U.S. Bureau of Labor Statistics, which applies a stricter definition.

EMPLOYMENT STATS:

- 72.4% paid an hourly wage
- 90.8% are/were employed full-time
- 9.2% are/were employed part-time
- 11.1% are/were self-employed
- □ 13.0% hold two or more jobs
- Currently working an average of 47 hours/week

EDUCATIONAL LEVEL:

(57.3% HAVE AN EDUCATION BEYOND HIGH SCHOOL)



CURRENT BENEFITS:

Health/MedicalInsurance, 88.6% Pension/Retirement/401k, 83.3% Life Insurance, 69.3% Disability Insurance, 68.9% Paid Vacation, Vision Cov erage, 64.5% Paid Holl Prescription Drug Cov erage, 54.4% Paid Sick Leave, 50.9% Dental

DESIRED BENEFITS:

Health/MedicalInsurance, 85.9% Paid Vacation, 82.1% Pension/Retirement/401k, 82.1% paid Holidays, 80.8% Paid Sick Leav e, 76.9% Dental Cov erage, 75.6% Disability Insurance, 70.5% ife Insurance, 64.1% Differential Pay, 60.3%

TOP JOB SEARCH RESOURCES:

(For those seeking employment opportunities, by use.)

- Internet 66.5%
- www.indeed.com
- www.iowajobs.org
- www.monster.com
- Networking through friends, family or acquaintances - 25.2%
- Newspapers 24.4%
 - Globe Gazette Mason City
- lowaWORKS Centers 23.6%

WORKPLACE FLEXIBILITY:

(by percent of interest)

- Cross-training 74.4%
- Job teams 71.4%
- Job sharing 47.3%
- Varied shifts 39.5%
- Seasonal work 47.4%
- Temporary work 45.5%



LABOR CHARACTERISTICS

UAREHOUSE & DISTRIBUTION

OCCUPATION	OCCUPATIONAL CODE	MEAN WAGE	ENTRY WAGE	EXPERIENCED WAGE	MEDIAN WAGE	MEAN ANNUAL SALARY
Administrative Services Managers	11-3011	\$36.34	\$23.68	\$42.66	\$34.64	\$75,580
Assemblers and fabricators, all other, including team assemblers	51-2099	\$15.91	\$13.16	\$17.29	\$15.50	\$33,093
Bookkeeping, Accounting, and Auditing Clerks	43-3031	\$16.88	\$11.65	\$19.49	\$15.97	\$35,101
Cargo and Freight Agents	43-5011	\$24.67	\$13.74	\$30.13	\$24.88	\$51,309
Claims Adjusters, Examiners, and Investigators	13-1031	\$25.69	\$19.00	\$29.04	\$23.23	\$53,442
Compliance Officers, Except Agriculture, Construction, Health and Safety, and Transportation	13-1041	\$29.80	\$20.88	\$34.27	\$28.50	\$61,993
Computer and Information Systems Managers	11-3021	\$49.25	\$35.54	\$56.11	\$47.82	\$102,442
Conveyor Operators and Tenders	53-7011	\$16.68	\$12.53	\$18.76	\$16.62	\$34,700
Cost Estimators	13-1051	\$30.06	\$19.03	\$35.57	\$28.82	\$62,521
Couriers and Messengers	43-5021	\$14.33	\$10.63	\$16.18	\$13.33	\$29,811
Customer Service Representatives	43-4051	\$16.11	\$10.97	\$18.68	\$15.49	\$33,508
Dispatchers, Except Police, Fire, and Ambulance	43-5032	\$20.16	\$14.00	\$23.24	\$20.51	\$41,931
First-Line Supervisors of Production and Operating Workers	51-1011	\$27.56	\$19.29	\$31.69	\$26.60	\$57,316
General and Operations Managers	11-1021	\$43.41	\$20.96	\$54.64	\$35.26	\$90,302
Heavy and Tractor-Trailer Truck Drivers	53-3032	\$19.15	\$13.98	\$21.74	\$17.96	\$39,841
HelpersInstallation, Maintenance, and Repair Workers	49-9098	\$13.57	\$10.62	\$15.04	\$17.90	\$28,217
HelpersProduction Workers	51-9198	\$13.06	\$10.52	\$14.33	\$12.71	\$27,166
Human Resources Specialists	13-1071	\$24.42	\$10.32	\$28.06	\$23.50	\$50.794
Industrial Machinery Mechanics	49-9041	\$23.71	\$17.14	\$26.61	\$24.12	\$49,319
Industrial Production Managers	11-3051	\$44.34	\$29.58	\$51.72	\$41.58	\$92,229
Industrial Truck and Tractor Operators	53-7051	\$16.82	\$13.32	\$18.56	\$16.73	\$34,978
Information and Record Clerks, All Other	43-4199	\$10.82	\$13.32	\$21.86	\$10.73	\$41,409
Laborers and Freight, Stock, and Material Movers, Hand	53-7062	\$15.96	\$10.00	\$18.25	\$15.88	\$33,198
Light Truck or Delivery Services Drivers	53-7002	\$16.02	\$9.95	\$19.05	\$13.66	\$33,315
Logisticians	13-1081	\$30.39	\$20.82	\$35.17	\$13.61	\$63,201
Machine Feeders and Offbearers	53-7063	\$15.76	\$20.82	\$35.17	\$29.09	
	43-9061	\$16.06	\$10.56	\$17.77	\$15.80	\$32,772 \$33,403
Office Clerks, General						
Office Machine Operators, Except Computer	43-9071	\$14.86	\$11.49	\$16.55	\$13.84	\$30,909
Order Clerks	43-4151	\$17.06	\$12.38	\$19.41	\$16.45	\$35,493
Packaging and Filling Machine Operators and Tenders	51-9111	\$14.53	\$9.92	\$16.84	\$13.85	\$30,231
Packers and Packagers, Hand	53-7064	\$13.78	\$10.03	\$15.66	\$13.19	\$28,664
Parts Salespersons	41-2022	\$17.77	\$13.72	\$19.79	\$17.56	\$36,958
Postal Service Mail Sorters, Processors, and Processing Machine Operators	43-5053	\$21.70	\$16.13	\$24.48	\$20.39	\$45,132
Production Workers, All Other	51-9199	\$13.30	\$9.24	\$15.33	\$13.41	\$27,661
Production, Planning, and Expediting Clerks	43-5061	\$22.50	\$15.23	\$26.13	\$21.23	\$46,792
Retail Salespersons	41-2031	\$12.13	\$8.25	\$14.07	\$10.43	\$25,237
Sales Representatives, Services, All Other	41-3099	\$23.19	\$12.90	\$28.34	\$21.49	\$48,244
Sales Representatives, Wholesale and Manufacturing, Except Technical and	41-4012	\$29.95	\$16.48	\$36.69	\$26.43	\$62,295
Scientific Products			·	·		
Sales Representatives, Wholesale and Manufacturing, Technical and Scientific Products	41-4011	\$47.07	\$26.80	\$57.20	\$43.24	\$97,902
Shipping, Receiving, and Traffic Clerks	43-5071	\$17.05	\$12.50	\$19.33	\$16.83	\$35,467
Stock Clerks and Order Fillers	43-5081	\$13.00	\$9.46	\$14.78	\$11.84	\$27,047
Switchboard Operators, Including Answering Service	43-2011	\$12.75	\$10.52	\$13.86	\$12.04	\$26,520
Transportation, Storage, and Distribution Managers	11-3071	\$37.91	\$24.58	\$44.58	\$37.11	\$78,859
Weighers, Measurers, Checkers, and Samplers, Recordkeeping	43-5111	\$14.51	\$11.00	\$16.26	\$14.36	\$30,172

The 2018 lowa Wage data for the North Central lowa Alliance Laborshed area was produced by the Labor Force & Occupational Analysis Bureau to provide communities local information on wages by occupation. The source of the wage and employment data is based on the May 2017 OES estimates. Additional occupational wage and employment data can be found at www.iowalmi.gov/laborshed.